

R2

The LineLight R2 is a high-intensity, heavy duty wired marker for bi-directional marking.



Technical Specifications

Technology and Operation					
Energy source	- Solar modules				
	- External DC feed				
	- Hybrid - Solar & External DC backup feed				
Energy consumption	12V-24V DC, 160mA				
Illumination technology	24 x Ultra-bright Φ3mm LEDs.				
Operating temperature range	-22F to +185F / -30C to +85C				
Warranty	2 years				
Illumination Properties					
Available flash patterns	Controllable - Flashing, Steady or Sequential				
Available colors	White, Blue, Red, Green, Amber				
Lighting intensity (mcd)	Amber	Red	White	Blue	Green
	4500	3500	6400	3200	11000
Light visibility distance	Up to 3,280 feet / 1km				
	(varies according to weather conditions)				
Material and Design					
LED protector	UV-treated Polycarbonate				
Case	Aluminum & Anti-corrosion stainless steel				
Compressive strength	1,000kg/cm				
Dimensions - Body	Φ 6.29" x 3.93" / Φ160mm x 100mm				
Raising above grade	0.275" / 7mm				
Weight	6.61lbs / 3kg				
Water protection	IP68				

Incredibly durable and long lasting:

- Stainless steel body
- Military-grade high mechanical resistance design resistant to tanks, trucks, snow plows and other heavy machinery
- High compression strength (1000kg / cm)
- Absolute water resistance (IP68)

Flexible and Customizable:

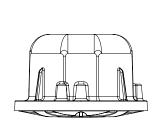
- With a variety of LED colors the R1 can be configured to change colors as needed an ideal feature for applications such as parking lot entrances, lane delineation and toll plaza lane signaling.
- Adjustable luminance levels
- Programmable Flashing, sequential flashing or steady lighting and timer configurations
- Optional PC, RF and GSM Remote control

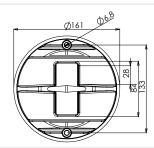
Easy maintenance:

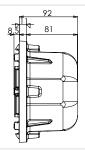
 A fixed base and a removable main unit body allows for easy maintenance if needed

Uses and Applications:

- Tunnels, parking lots, indoor spaces, walkways
- In-Ground signaling applications (parking lot entrances, toll plaza lane control etc.)
- Areas with inclement weather conditions (coastal roads, foggy areas, wet and rainy regions, etc.)
- Crosswalks, bike and pedestrian lanes
- · Ship and water craft decks
- Entertainment areas, parking lots, hotel entrances, gas stations and many more!













Legal Clarification: All technical information and/or products listings and/or technical support, and/or any kind of graphics, illustrations and/or instructions and/or the names, trade names, trademarks, trade symbols, service marks, logos, icons and trade dress of SolarPath Inc or in connection to SolarPath Inc or any of its selling products, contained herein is in the exclusive ownership of SolarPath Inc and may not be alternated and/or used in any manner including but not limited to copy of some or all of the said material by users and/or viewers or any third party for that matter of this document and the website to which it is linked without the express prior written permission of SolarPath Inc. Furthermore, redistribution or any kind of commercial use or alternation or any kind of use other then downloading presented information in some or all contents of downloadable documents, and/or downloadable contents, is strictly prohibited without express written prior permission. All information set out herein is subject to changes as may occur from time to time. SolarPath Inc. is not responsible for, and cannot guarantee and shall not be held liable for any information or the accuracy of such in websites that it does not manage.

Contact your local SolarPath Sun Solutions representative below:

